#### Objectives:

- Students will memorize the multiplication table, as evidenced by them passing "minute quizzes."
- Students will divide positive integers to find the quotient and remainder, as evidenced by them completing a warm-up worksheet.
- Students will find equivalent fractions by multiplying the numerator and denominator of a fraction by the same number, as evidenced by them completing a homework assignment where they do so.
- Students will find equivalent fractions by dividing the numerator and denominator of a fraction by the same number, as evidenced by them completing a homework assignment where they do so.

#### Student Materials on Desk Corner:

- Homework #2-3
- Homework Checker
- · Readiness Checker

#### **Teacher Materials:**

- "Warm-up 2-4" for each student
- "Minute Quiz 2-4" for each student
- "Homework #2-3" answer key and grading roster for TA
- "Homework #2-4" handout for each student

#### **Student Materials for Class:**

- Homework Log
- Binder Paper
- Pencils

#### Homework:

Homework #2-4

Time	Activity
Before Bell	DO NOW
	As students enter the classroom, shake hands and give them a copy of the <b>warm-up</b> . Remind students that there is a minute quiz, so students need to be seated quietly with a pencil when the bell rings.
5 min	MINUTE QUIZ, HOMEWORK COLLECTION, AND WARM-UP
	Minute Quiz When the bell rings, quickly go around and put the minute quiz on each student's desk, facedown. Then, start everyone on the quiz at the same time and give everyone one minute. While students are working on the quiz, stamp the readiness checkers of students who were ready when the bell rang and had their readiness checkers out.
	Homework Collection Instruct the TA go around and collect homework and stamp homework checkers. Give the TA the answer key and have him or her grade the homework that was collected.
	Warm-up After the minute quiz, students should work on the warm-up while you take attendance.
30 min	LESSON: EQUIVALENT FRACTIONS
	Notes Follow the handwritten Cornell Notes.
	Homework Pass out the ""Homework #2-4" handout and have students write down the assignment on their homework logs. Remind students that you will be available after school for office hours.
45 min	ALEKS
	Students should continue with <b>ALEKS</b> . Use this student work time to <b>return graded homework</b> .

Numeracy 2008-2009 1 of 1

## Solve the following multiplication problems. You have exactly one minute!

## Numeracy Minute Quiz 2-4 A

Date:

Period:

## Solve the following multiplication problems. You have exactly one minute!

Numeracy

Name:

Minute Quiz 2-4 A

Date:

Period:

## Solve the following multiplication problems. You have exactly one minute!

## Solve the following multiplication problems. You have exactly one minute!

# Numeracy

#### Period:

## Solve the following multiplication problems. You have exactly one minute!

Numeracy Minute Quiz 2-4 B Name:

Date:

Period:

## Solve the following multiplication problems. You have exactly one minute!

## Solve the following multiplication problems. You have exactly one minute!

# Numeracy

#### Period:

## Solve the following multiplication problems. You have exactly one minute!

Name:

#### Period:

## Solve the following multiplication problems. You have exactly one minute!

Solve the following division problems by finding the quotient and the remainder.

$$4)99 \div 22$$

Numeracy Warm-up 2-4 Name: Date:

Period:

Solve the following division problems by finding the quotient and the remainder.

## Equivalent Fractions

Section - Introduction

equivalent Equivalent fractions are equal, even though they look different. fractions

Ex: 1, 2, 4 are equivalent fractions

Section - Important Rule

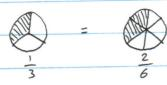
We can find equivalent fractions using the following important rule:

\* When you multiply or divide both the top \* and bottom by the same number, the fraction stays the same.

Section - Examples

Ex: Start with 3. Multiply the top and bottom by 2 to find an equivalent fraction.

$$\frac{1}{3} = \frac{1 \cdot 2}{3 \cdot 2} = \frac{2}{6}$$

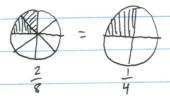


YT: 3; multiply top & bottom by 5

$$\frac{3}{4} = \frac{3.5}{4.5} = \frac{15}{20}$$

Ex: Start with  $\frac{2}{8}$ . Divide the top and bottom by 2 to find an equivalent fraction.

$$\frac{2}{8} = \frac{2 \div 2}{8 \div 2} = \frac{1}{4}$$



YT: 15 i divide top & bottom by 5

$$\frac{10}{15} = \frac{10+5}{15+5} = \frac{2}{3}$$



# Mathyfun?







Search

#### **Math Menu**

Numbers
Algebra
Geometry
Data
Measure

#### **Puzzles**

Puzzles & Quizzes

#### **Dictionary**

Illustrated Math
Dictionary

#### **Other Bits**

Subject Index
Contact Us
About Us
Privacy Statement

Cite this page Contribute item







Copyright © 2007 MathsIsFun.com

## **Equivalent Fractions**

**Equivalent Fractions** have the same value, even though they may look different.

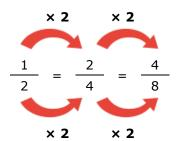
These fractions are really the same:

$$\frac{1}{2} = \frac{2}{4} = \frac{4}{8}$$

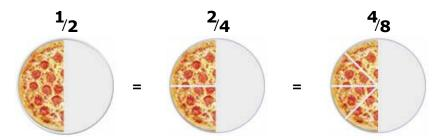
Why are they the same? Because when you multiply or divide both the top and bottom by the same number, the fraction keeps it's value. The rule to remember is:

What you do to the top of the fraction you must also do to the bottom of the fraction!

So, here is why those fractions are really the same:



And visually it looks like this:



Here are some more equivalent fractions, this time by dividing:

$$\frac{3}{36} = \frac{6}{12} = \frac{1}{2}$$

If we keep dividing until we can't go any further, then we have simplified the fraction (made it as simple as possible).

#### Important:

- The top and bottom of the fraction must always be a whole number.
- So, the number you pick to divide by must always divide evenly (ie no remainders) for both the top and bottom numbers.
- You only multiply or divide, never add or subtract, to get an equivalent fraction.

#### A Chart of Fractions

We also have a chart of fractions with each row giving you examples of equivalent fractions.

here's more ... • Introduction to Fractions

- Simplifying Fractions
- Adding Fractions
- Subtracting Fractions
- Dividing Fractions
- o Multiplying Fractions
- Fractions Index



## For each problem, follow the instructions to find an equivalent fraction.

Ex.) 
$$\frac{1}{2}$$
; multiply top & bottom by 3

Ex.) 
$$\frac{15}{40}$$
; divide top & bottom by 5

$$\frac{1}{2} = \frac{1 \cdot 3}{2 \cdot 3} = \frac{3}{6}$$

$$\frac{15}{40} = \frac{15 \div 5}{40 \div 5} = \frac{3}{8}$$

1) 
$$\frac{1}{2}$$
; multiply top & bottom by 2

2) 
$$\frac{4}{16}$$
; divide top & bottom by 2

3) 
$$\frac{1}{2}$$
; multiply top & bottom by 4

4) 
$$\frac{4}{16}$$
; divide top & bottom by 4

5) 
$$\frac{6}{7}$$
; multiply top & bottom by 5

6) 
$$\frac{14}{49}$$
; divide top & bottom by 7

7) 
$$\frac{7}{9}$$
; multiply top & bottom by 2

8) 
$$\frac{12}{18}$$
; divide top & bottom by 6

9) 
$$\frac{1}{5}$$
; multiply top & bottom by 6

10) 
$$\frac{2}{10}$$
; divide top & bottom by 2

11) 
$$\frac{3}{4}$$
; multiply top & bottom by 9

12) 
$$\frac{50}{80}$$
; divide top & bottom by 10